

COPRA Plasma Technology

COPRA RS-Sources

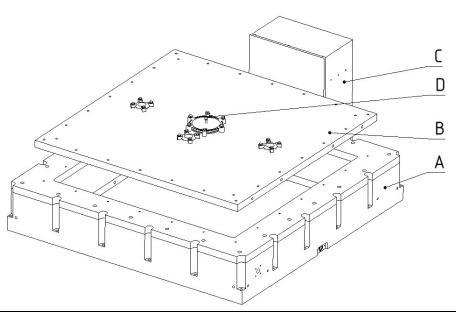
Plasma Beam Sources for direct PECVD

PAGE 2 CCR TECHNOLOGY

COPRA RS-Sources

COPRA RS/Tech. Specs

Technical Data	COPRA RS-Series
Excitation Frequency	13,56 MHz
Match	Remote Control via CRC
RF-Power	5.000 to 15.000 W
RF-Connection	7/16 or LC
CRC-Connection	Round pin plug, 15 pin
Water Connection	Serto 6 or 8 mm
Water Flow	> 2l/min
Operation Gas Pressure	1 x 5 10⁴ to 5x 10³ mbar
Gas Connection	VCR , Serto, Swagelok

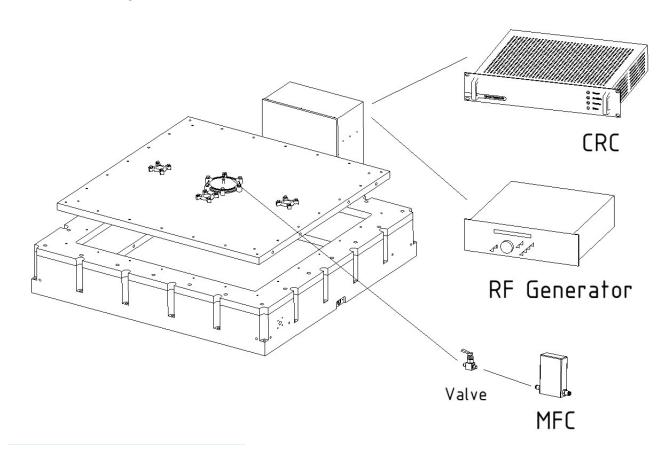


Α	Al. Body - size can be customized
В	optional Al. Top-plate
С	COPRA Standard-Matchbox
D	Process Gas inlet (optional in Top-plate)

CCR Technology Page 3

COPRA RS-Sources

Installation Drawing




Main Features



3 COPRA 1000x300 in row to coat Large Area PECVD

- Long Term Process stability
- Easy to handle
- Quasi Maintenance free
- Large Area PECVD
- Scalable to customers needs
- Low operating costs
- Integrated Matchbox
- Low contamination level
- High Amount of O+
- Current Control independent from Energy
- Simple to mount
- Selective activation of surface

COPRA RS-Sources



2015[©] Copyright by CCR GmbH Troisdorf. All rights are reserved. Without written permission, no part of this paper covered by copyright herein may be reproduced or copied in any form or by any means.

The COPRA technology is patent protected!
US 6,936,144 B2



Camp-Spich-Str. 3a D-53842 Troisdorf

Tel.: +49 (0) 2241-93215-0 Fax.: +49 (0) 2241-93215-200 Email: contact@ccrtechnology.de

www.ccrtechnology.de